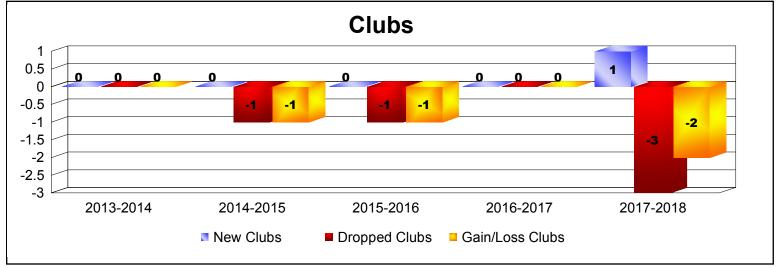
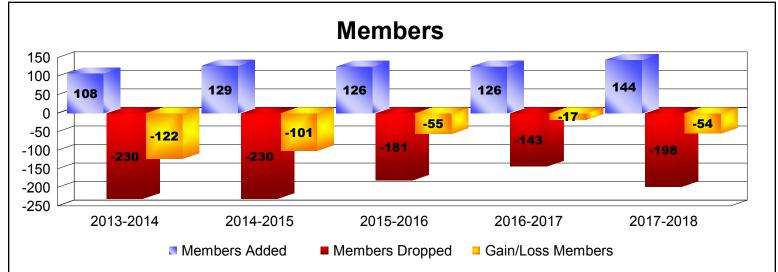
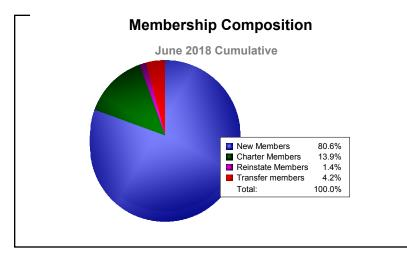
District 25 E

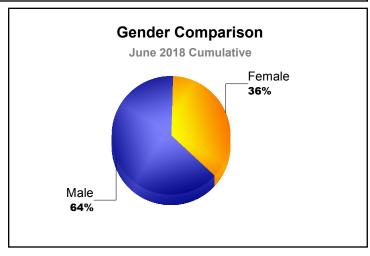
As of June 2018 Cumulative

Year	New Clubs	Dropped Clubs	Gain/ Loss Clubs	New Members	Charter Members	Reinstate Members	Transfer Members	Total Member Added	Total Members Dropped	Gain/ Loss Members
2013-2014	0	0	0	93	9	4	2	108	-230	-122
2014-2015	0	-1	-1	108	3	7	11	129	-230	-101
2015-2016	0	-1	-1	105	1	7	13	126	-181	-55
2016-2017	0	0	0	117	5	2	2	126	-143	-17
2017-2018	1	-3	-2	116	20	2	6	144	-198	-54
Average	0	-1	-1	108	8	4	7	127	-196	-70









MBR0065 Page 1 of 1 8/27/2018 9:25:02AM